THE SCHOOL DISTRICT OF OSCEOLA COUNTY, FLORIDA

817 Bill Beck Boulevard • Kissimmee • Florida 34744-4492 Phone: 407-870-4600 • Fax: 407-870-4010 • www.osceolaschools.net

SCHOOL BOARD MEMBERS

 $\hbox{District 1- Teresa "Terry" Castillo-Vice Chair} \\$

407-577-5022

District 2 – Julius Melendez

321-442-2862

District 3 – Jon Arguello

407-433-9082

District 4 – Heather Kahoun - Chair

689-241-7822

District 5 – VACANT 407-870-4009



Superintendent of Schools

Dr. Mark Shanoff

Agenda

Business Advisory Board Meeting
Valencia College
CIT Building
8600 Denn John Lane, Kissimmee, FL

Wednesday, April 24, 2024 7:30 A.M.

- 1. Approve Minutes of March 27, 2024
- 2. Review Impact Fee & Sales Tax Report
- 3. Budget Update
- 4. Facilities Update
- 5. Next regular meeting: May 22, 2024

BUSINESS ADVISORY BOARD MINUTES MARCH 27, 2024

Members Present: Mel Welch, Richard Brown, Robert Bass, Greg Filak, Clyde Wells, and Shawn Hindle

Others/Guests: Board Member Castillo, Sarah Graber, Dave Sharma, Scott Knoebel, Sarah Koren, Mari Espinal,

Brian Barton, Maribel Vallellanes, and Luz Skerrett

Location: Bill Collins Conference Room

Mr. Welch called the meeting to order.

• Facilities Update & Planning Department

Mr. Barton presented a Facilities Programs Update on Projects in Planning, Projects in Design, and Projects in Construction.

Mr. Barton presented several pictures on the progress at:

- Gateway High School Comprehensive Renovation
- K-8 School "BB" New Construction
- K-8 School "CC" New Construction
- K-8 School "AA" New Construction
- NeoCity Academy Phase 2 New Construction
- St. Cloud High School Classroom Building Addition
- Transportation East Facility

Mr. Sharma discussed and reviewed the Construction Market Updates.

- What Do We Expect? Material Cost and Availability
- Notable Megaprojects Map Underway in the U.S.
- Half of All Construction Concentrates in District Regions Map
- ENR Building Construction Cost Index and Future Escalation Projections
- State 404 Program Updates Wetlands Permitting Issues.

Discussion of construction guidelines when incorporating stacking lanes at new construction sites.

Minutes

The minutes from the February 28,2024, meeting were approved with all ayes.

Reappointments

The Osceola Board of County Commissioners reappointed Mr. Welch and Mr. Wells to the Business Advisory Board effective immediately through March 31, 2026.

Mr. Clyde Wells made a motion to reappoint Mr. Mel Welch as Chair. Mr. Robert Bass seconded. Motion passed with all ayes 6-0. Mrs. Olga Sanchez Fuentes was absent.

Mr. Shawn Hindle made a motion to appoint Mr. Clyde Wells as Vice-Chair. Mr. Bass seconded. Motion passed with all ayes 6-0. Mrs. Olga Sanchez Fuentes was absent.

BUSINESS ADVISORY BOARD MINUTES MARCH 27, 2024

• Sunshine Law Training

The Business Advisory Board was briefed by General Counsel Sarah Koren on the guidelines outlined in the Sunshine Law.

• Impact Fee and Sales Tax Reports

Staff reviewed the Impact Fee & Sales Tax Reports for the period ending January 31, 2024.

Brief discussion on revising and adjusting this year's Impact Fee Revenue projections. No revisions were deemed necessary at this time. Ms. Graber requested the board members' input on future projections for the next version of the 5-year capital plan. The Board decided to table this discussion until the next meeting.

Staff provided a response from the County in regard to permits still pending approval.

Budget

Sarah Graber provided an overview of the school board budget workshop held on March 26th. She reviewed the highlights of the FY 2024-25 State FEFP Budget. She stated that the district is under the original projection this year by 2,100 students, resulting in an \$18M funding reduction. She shared that the team has worked hard to find ways to absorb this loss, while also cutting several programs moving forward in order to redirect funds to support teacher and staff salary increases.

Discussion of student truancy and how it affects student FTE projections.

BAB Meeting Dates

The Business Advisory Board has agreed to meet the 4th Wednesday of every month. The next meeting will be held on Wednesday, April 24, 2024, at 7:30 a.m. at Valencia College.

SDOC Business Advisory Board Impact Fee Revenue For the period ending 02/29/2024

					Fiscal Ye	ar				
	2019 - 2020 2020 - 2021			2021 - 20	22	2022 - 20	23	2023 - 2024		
MONTH	Revenue	Units	Revenue	Units	Revenue	Units	Revenue	Units	Revenue	Units
July	\$ 10,863,004	1,123	\$ 6,324,659	675	\$ 7,867,108	1,084	\$ 5,415,807	528	\$ 9,238,121	843
August	5,697,497	628	6,155,126	586	14,050,633	1,461	9,012,245	854	7,302,254	654
September	7,885,645	797	5,030,351	541	7,078,583	638	4,335,991	413	5,245,359	491
October	6,923,523	731	7,071,236	887	14,931,045	1,357	5,300,219	546	4,510,898	398
November	5,858,840	584	4,633,389	492	5,234,658	498	4,647,570	453	3,816,927	357
December	5,076,853	560	5,074,262	563	5,604,214	522	6,772,930	602	4,621,355	451
January	4,668,053	547	3,681,511	398	7,663,602	749	5,414,026	502	6,632,104	599
February	4,722,382	458	5,068,058	548	5,186,827	625	9,659,271	971	4,362,748	531
March	7,787,661	837	9,076,345	858	14,706,633	1,385	13,368,299	1,228		
April	7,099,622	633	9,651,165	1,152	13,532,094	1,491	9,115,326	811		
May	3,627,116	378	11,320,247	1,065	9,256,530	636	10,021,126	899		
June**	4,177,704	481	10,042,573	958	5,840,977	544	15,119,365	1,338		
TOTAL	\$ 74,387,899	7,757	\$ 83,128,923	8,723	\$ 110,952,905	10,990	\$ 98,182,176	9,145	\$ 45,729,766	4,324

Number of Units Detail											
		Osceola	City of	City of St							
Type of dwelling	Total Units	County	Kissimmee	Cloud							
Single Family	205	179	2	24							
Single Family-S/T rental	0	0	0	0							
Single Family-Credits	0	0	0	0							
Townhomes	74	62	0	12							
Townhomes-S/T rental	9	9	0	0							
Condominiums	159	159	0	0							
Multifamily	84	84	0	0							
Mobile Homes	0	0	0	0							
Total	531	493	2	36							

Budget	
Forecasted Revenue	\$ 85,000,000

Fund Balance	
Actual Fund Balance	\$ 277,994,645
Budgeted Fund Balance	\$ 43,458,320

SDOC Business Advisory Board Impact Fee Expenditures For the period ending 02/29/2024

		Fisca	l Year		
PROJECT NAME	2019 - 2020	2020 - 2021	2021 - 2022	2022 - 2023	2023 - 2024
Buses	822,176	113,116		2,001,708	139,860
Canoe Creek K-8	1,167,050	14,598,151	4,617,185	24,019	410
Harmony Middle School - "Middle School AA"	2,607,661	52,692			
Harmony High School Space Reconfiguration			504,181	1,016,581	10,479
Island Village Elementary "A"	40,856	23,725	1,811,046	29,028,347	2,731,798
Kindred K-8 "AA"				473,539	1,404,360
Knights Point K8 "BB"			9,419,755	13,848,540	28,768,583
Land-Nova Road a/k/a Newman property		8,150,000			
Land-Old Hickory Road				106,084	
Land-Sunbridge				193,887	
Land					10,116,757
Narcoossee Middle School Space Reconfiguration				640,730	1,101,523
NeoCity Academy	2,578,168			5,038,029	9,736,879
Nova Road "AAA"				513,102	1,423,087
Poinciana High School Wing Addition	6,023,094	1,656,129	2,100		
Roan Bridge "DD"				739,407	592,201
St Cloud High School Wing Addition			365	2,218,612	5,432,224
Tohopekaliga High School	113,141	9,350			
Voyager K8 "CC" (Sunbridge area)			1,364,646	14,421,929	16,278,137
TOTAL	\$ 13,352,146	\$ 24,603,163	\$ 17,719,278	\$ 70,264,514	\$ 77,736,298

		Fisc	al Year				
MONTH	2019 - 2020	2020 - 2021	2021 - 2022	2022 - 2023	2023 - 2024		
July	\$ 3,306,679	\$ 2,707,399	\$ 4,233,071	\$ 3,224,214	\$ 3,239,218		
August	2,454,871	1,882,705	3,005,749	3,278,521	3,227,192		
September	2,186,347	1,675,718	2,424,595	2,877,151	2,777,061		
October	2,945,535	2,964,929	3,958,839	4,801,845	5,072,386		
November	2,346,396	1,911,260	2,621,067	3,079,526	2,974,019		
December	2,355,790	1,940,911	2,787,349	3,011,186	3,051,827		
January	3,683,419	3,485,166	5,332,327	5,974,052	6,007,346		
February	2,446,420	1,999,027	2,641,496	3,135,122	3,147,668		
March	2,474,997	2,045,878	2,917,219	3,238,785			
April	2,812,989	4,174,227	5,835,995	6,141,345			
May	1,116,246	2,805,030	3,344,635	3,408,653			
June*	1,461,649	2,731,593	5,106,584	5,156,604			
TOTAL	\$ 29,591,338	\$ 30,323,843	\$ 44,208,926	\$ 47,327,004	\$ 29,496,717		

Budget	
Final Budget: Forecasted Revenue	\$ 44,000,000

Fund Balance	
Actual Fund Balance	\$ 116,451,059
Budgeted Fund Balance	\$ 12,445,451

			Fiscal Year						
	Type of Expenditure	2019-202	20	2020-2021	2021-2022	202	2-2023	:	2023-2024
1 Debt Se	ervice	\$ 7,035	5,848	\$ 7,779,523	\$ 15,090,580	\$ 1	5,136,099	\$	13,957,976
Compr	ehensive Renovations								
2 Compre	Denn John Middle School	11,114	L 867	2,745,381	20,900		7,500		
	Gateway High School	11,11	388	756,836	3,799,685	5	0,415,758		24,041,861
	Michigan Avenue Elementary School	1,735		1,152,483	3,733,003		17,520		7,280
6	Osceola County School of the Arts	1,730	,,,,,	1,132,103			396		52,659
,	Reedy Creek Elementary School			16,233	10,548		16,235		780
8	St. Cloud Middle School	23,942	2,794	8,923,615	-		10,000		14,500
Subtota	al Comprehensive Renovations	\$ 36,793			\$ 3,831,132	\$ 5	0,467,409	\$	24,117,080
Othor	maintenance & renovation projects								
	et Replacements/Flooring								
-	Adult Learning Center	\$	- \$	36,153	\$ -	\$		\$	
2	Boggy Creek Elementary School	11,12		5 30,133	-	٦		ې	<u> </u>
		11,12	25.00	127,599.00	167 707 00				
5	Chestrut Florentary School				167,707.00				
5	Chestnut Elementary School			188,853.00	110,489.00				
7	Cypress Elementary School Deerwood Elementary School	45	5,336	36,132					
3	·								
	Discovery Intermediate School		1,027						
	East Lake Elementary School	42	2,221				200 570		125 621
	Flora Ridge Elementary School			220.452	66.664		200,579		135,631
3	Harmony Community School			220,152	66,664				
1	Highlands Elementary			74.000			55,879		
5	Kissimmee Middle School	100		71,809					
5	KOA Elementary	139	,245	121,443					
7	Lakeview Elementary School				201,235		106,148		
8	Liberty High School						119,747		
9	Mill Creek Elementary			155,704	158,838				
	Narcoossee Elementary School			237,993	27,668				
2	Neptune Elementary School			16,107			197,069		131,345
1	Parkway Middle School	139	,035						
7	Poincina High School			104,574					
	St Cloud Elementary		142	291,195					
1	St Cloud High School								363
2	Sunrise Elementary School		5,345	43,314					
3	Westside K-8		,493				133,968		
4	Zenith			31,075					
	er Replacements/BAS/								
5	Boggy Creek Elementary School			138,423					
7	Celebration High School	1,068		232,029					
9	Central Elementary School	19	,249	547,169					
	Chestnut Elementary School						41,970	-	877,250
1	Cypress Elementary School		,067	391				-	
2	Discovery Intermediate School		3,357						
3	Flora Ridge Elementary School		5,421	290,548					
1	Horizon Middle School		5,514						
5	Kissimmee Elementary School		.,506						
'	Liberty High School	187	7,192						
8	Narcoossee Middle School			264,718	6,186				
	oTECH				768		408,040		4,550

				Fiscal Year		
	Type of Expenditure	2019-2020	2020-2021	2021-2022	2022-2023	2023-2024
60	Partin Settlement Elementary School		492,135			
61	Poinciana Academy of Fine Arts	254,165				
62	Poinciana High School	2,644,442	206,953	900		
63	Reedy Creek Elementary School					22,776
64	St. Cloud High School		355,666			
65	Sunrise Elementary School				48,210	364,899
66	Ventura Elementary School					31,956
67	Fencing/Gates:					
68	Adult Learning Center		6,285			
70	Canoe Creek K8			1,382		
73	Central Elementary School	557		7,431	5,953	
74	Cypress Elementary School	5,354				
75	Deerwood Elementary School	25,314				
76	Discovery Intermediate School		12,271			
77	East Lake Elementary School	41,773				
78	Flora Ridge Elementary School	29,083		15,922		
81	Harmony High School	23,152				
83	Highlands Elementary	16,449	7,735			
84	Horizon Middle School					
85	Kissimmee Elementary School		24,628		46,424	
86	Kissimmee Middle School		6,911		,	
87	KOA Elementary			2,269	2,682	30,557
88	Lakeview Elementary School	42,148	12,883	,	,	6,540
89	Liberty High School	,	16,333	5,996		
90	Michigan Avenue Elementary School		2,185	,		
91	Mill Creek Elementary	23,026	8,350	1,966		
92	Narcoossee Middle School	,	,	,	22,683	
93	Neptune Elementary School		10,504	4,103		
95	Osceola High School		,	,	79,972	
96	Parkway Middle School		4,785		•	
97	PATHS	45,404	,			
98	Pleasant Hill Elementary School	2,251				
99	Poinciana Elementary School	27,326	16,746			
100	Poinciana High School	·				
101	Reedy Creek Elementary School	4,003	1,947			
102	Ross E. Jeffries Campus	375	,-			
104	St. Cloud Middle School		1,101			
106	Thacker Avenue Elementary		, -		53,892	
107	Tohopekaliga High School	16,544			,	
108	Ventura Elementary School	·				1,030
109	Westside K-8	913	4,806			
110	Zenith		, -		32,927	
112	HVAC Repairs/Replacements:				,-	
113	Admin		68	5,398		
114	Celebration High School			,		270,530
115	Celebration K-8 School	4,924				407
116	Central Elementary School	.,== !				11,475
117	Cypress Elementary School	7,894			1,600,610	1,127,986
118	Deerwood Elementary School	7,758		77,785	,:,	, == : , = 30
120	Harmony High School	4,478		,	82,957	22,390
121	Hickory Tree Elementary School	.,			211,136	8,530

I				Fiscal Year		
	Type of Expenditure	2019-2020	2020-2021	2021-2022	2022-2023	2023-2024
122	Horizon Middle School	152,730	1,891,622	867,237	36,020	
124	Kissimmee Middle School	152,541	1,906,674	868,821	35,945	
125	Lakeview Elementary School			200,947	175,059	33,288
126	Liberty High School	35,347	3,006	·		176,483
128	Narcoossee Middle School		,			171,783
129	Neptune Middle School		11,798	38,998		
130	Osceola High School		22,730	30,330	3,520	172,477
131	oTECH		35,865	120,219	1,945	139,254
	Parkway Middle School		33,803	120,213	1,545	10,980
132	,			144.467	0.030	
133	Partin Settlement Elementary School			144,467	9,930	21,150
134	Pleasant Hill Elementary School			47,264		6,410
135	Poinciana High School					407
136	Ross E. Jeffries Campus	23,822				
137	Ventura Elementary School		38,971			
138	Painting /other projects (lighting, fans, windows, stage	2)				
139	ALCO	10,915				
140	Celebration High School	184,120		40,205		
141	Celebration K-8 School	47,509	38,093	64,347		
142	Central Elementary School		24,483	2,018		
143	Chestnut Elementary School			58,448	3,000	
144	Cypress Elementary School	41,882	89,846	27,147		
145	Deerwood Elementary School	47,301	12,471	18,783		
146	Denn John Middle School					3,423
147	Discovery Intermediate School			365,165	187,306	,
148	East Lake Elementary School	40,144	9	000,200		
149	Flora Ridge Elementary School	.0,2	-		77,059	
151	Harmony Community School			72,400	77,000	
152	Harmony High School			13,168		
153	Hickory Tree Elementary School				14,758	1,771
154	Highlands Elementary			58,000	112,371	
155	Horizon Middle School	41,517	15,693	43		21,303
156	Kissimmee Elementary School	72,387		4,758	706	
157	Kissimmee Middle School	25.446	64,550	6,807	10,009	10,000
158	KOA Elementary Lakeview Elementary School	35,446	31,806	638	86,436	
159 160	Liberty High School			30,021	80,430	
161	Mill Creek Elementary	43,198	53,907	30,022		
162	Narcoossee Elementary School			59,150		
163	Narcoossee Middle School	64,586			72,575	26,300
166	New Beginnings			52,000		
167	Osceola High School oTECH	10.000	9,000		10,348	
169 170	Parkway Middle School	19,898 44,462			10,348	173
172	Pleasant Hill Elementary School	77,702	7,951			173
174	Poinciana High School	247,884	1,487,487	26,230	289	
175	Reedy Creek Elementary School					
177	St. Cloud Elementary School	67,113		3,661		
178	St. Cloud High School		162,424	22,650		
179	Sunrise Elementary School	225	61,352			02.161
180 181	Thacker Avenue Elementary Ventura Elementary School	60,702			9,613	93,161 21,276
182	Westside K-8	00,702			5,013	137,700
183	Parking Lot/ Bus Loop/ Concrete /Drainage/ Field-Trac	k				
184	ALCO		6,470			
186	Celebration High School		7,899			
187	Central Elementary School	8,429	6,707			

						Fi	scal Year				
	Type of Expenditure	- 2	2019-2020	-	2020-2021	20	021-2022	2	2022-2023	2	2023-2024
189	Countywide		7,929								
.90	Deerwood Elementary School		19,712								
.91	Harmony Community School		4,790								
92	Harmony High School										6,219
193	Hickory Tree Elementary School		4,325								
194	Horizon Middle School		5,540								
195	Lakeview Elementary School		7,180		105,680						
196	Liberty High School		14,871		387,554				182,150		
198	Narcoossee Elementary School		7,035		8,575						
199	Narcoossee Middle School		433		10,919						
200	Neptune Elementary School				7,357						
201	Osceola High School		15,615								
202	оТЕСН		1,850		10,579						
203	Parkway Middle School				7,914						
205	Reedy Creek Elementary School				7,055						
206	Thacker Avenue Elementary				,				12,021		
207	Transportation								,-		7,487
208	Ventura Elementary School								3,786		, -
209	Westside K-8		9,603						-,		
210	Renovations/Playgrounds/Other		3,000								
211	Central Elementary School				47,425						
212	Deerwood Elementary School				59,000		40,704				
213	Gateway High School				33,000		10,701				
214	Harmony Community School										7,425
ı	Horizon Middle School		8,023		7,380		123,520				7,423
215	Lakeview Elementary School		8,023		7,380		3,970				
216 217	Mill Creek Elementary						3,370		136,105		
- 1	Poinciana Elementary								136,323		
218	Poinciana High School				72,754				130,323		
219	Reedy Creek Elementary School				25,600						
220											
221	St Cloud Elementary				23,373		70.660				
223	Thacker Avenue Elementary						70,660				
224	Roofing/Gutters/Covered walkways:				4.700				4 4 4 2		40.700
225	Boggy Creek Elementary School				4,709				1,112		18,789
228	Countywide				21,575						
229	Cypress Elementary School		0.000		4,918						
231	Discovery Intermediate School		9,082		93,272						
234	Kissimmee Elementary School		3,300								
235	Narcoossee Middle School		11,420		108,896						
236	Neptune Elementary School										121
237	Neptune Middle School		131,449								
239	Poinciana Elementary School		243,010								
240	Ross E. Jeffries Campus						136,870		4,734		
241	Special Programs										23,280
243	St Cloud Elementary		59,597								
244	Safety & Security Equipment & software		519,017		1,140,922		805,392		1,047,025		430,817
245	Security Modifications and improvements		89,099		1,135,416		296,169		9,464		283,817
246	Technology Infrastructure and equipment		1,263,694	L	911,184		690,167	L	4,410,062	L	1,363,226
	Subtotal Other	\$	10,619,263	\$	14,517,814	\$	6,243,753	\$	10,240,514	\$	6,236,735
ı	TOTAL	\$	54,448,887	\$	35,891,885	\$	25,165,465	\$	75,844,022	\$	44,311,791

SDOC Business Advisory Board Infrastructure Sales Surtax Revenue (1/4 Cent) For the period ending 02/29/2024

	Fiscal Year							
MONTH	2019 - 2020	2020 - 2021	2021 - 2022	2022 - 2023	2023 - 2024			
July	\$ 1,653,542	\$ 1,353,919	\$ 2,120,111	\$ 1,612,100	\$ 1,621,327			
August	1,229,646	940,105	1,503,529	1,639,932	1,613,946			
September	1,094,544	838,579	1,212,424	1,438,628	1,388,582			
October	1,473,660	1,482,953	1,979,577	2,401,219	2,537,149			
November	1,173,745	954,858	1,311,662	1,539,828	1,487,033			
December	1,179,052	971,622	1,395,830	1,505,547	1,525,938			
January	1,842,450	1,742,835	2,667,069	2,987,051	3,003,700			
February	1,224,039	1,000,240	1,321,925	1,567,638	1,573,813			
March	1,237,741	1,023,877	1,458,896	1,620,889				
April	1,406,608	2,085,479	2,921,910	3,070,782				
May	558,604	1,405,131	1,679,869	1,704,516				
June*	731,997	1,365,888	2,553,311	2,579,397				
TOTAL	\$ 14,805,628	\$ 15,165,486	\$ 22,126,113	\$ 23,667,527	\$ 14,751,488			

Budget	
Final Budget: Forecasted Revenue	\$ 22,000,000

Fund Balance	
Actual Fund Balance	\$ 59,293,607
Budgeted Fund Balance	\$ 4,270,467

^{*}Accrual

SDOC Business Advisory Board Infrastructure Sales Surtax Expenditures (1/4 Cent) For the period ending 02/29/2024

	Fiscal Year										
Type of Expenditure	2019-2020			2020-2021		2021-2022		2022-2023		2023-2024	
Debt Service	\$	6,561,298	\$	6,568,081	\$	6,576,731	\$	6,590,001	\$	128,246	
Other:											
Athletic Facilities	\$	4,060	\$	-	\$	-	\$	-	\$	-	
Buildings - Transportation East						61,606		1,036,592		1,582,268	
Buildings - Transportation West						354		580,566		281,154	
Buses								4,500,000		1,435,563	
Fuel Systems						269,981					
Narcoossee Elementary Bus Loop								7,945		15,745	
Neptune Elementary Traffic Solution								976,849		806,105	
Neptune Middle Bus Loop								24,838		19,457	
Remodeling		2,463									
Renovations - Canoe Creek		5,464,569		6,922,315		3,575,898		126,055		2,700	
SCHS Synthetic Turf Stadium								91,394		1,986,887	
Student Computers		118,972									
Site improvements						123,530					
Technology		7,001									
White Fleet		879,502		83,748		305,146		506,130		730,213	
Subtotal Other:	\$	6,476,567	\$	7,006,063	\$	4,336,515	\$	7,850,369	\$	6,860,092	
TOTAL	\$	13,037,865	\$	13,574,144	\$	10,913,246	\$	14,440,370	\$	6,988,338	



Facilities Update

Dave Sharma

Business Advisory Board

April 24, 2024



Agenda

- 1. Facilities Program Update
- 2. Map Project Locations
- 3. Gateway High School Comprehensive Renovation
- 4. K-8 School "BB" New Construction
- 5. K-8 School "CC" New Construction
- 6. K-8 School "AA" New Construction
- 7. NeoCity Academy Phase 2 New Construction
- 8. St. Cloud High School Classroom Building Addition
- 9. Transportation East Facility
- 10. Misc. Projects

Facilities Program Update

 Projects in Planning 	\$	6,385,000
--	----	-----------

- Projects in Design \$435,817,969
- Projects in Construction \$510,501,374
- Current Program \$952,704,343

Projects in Planning

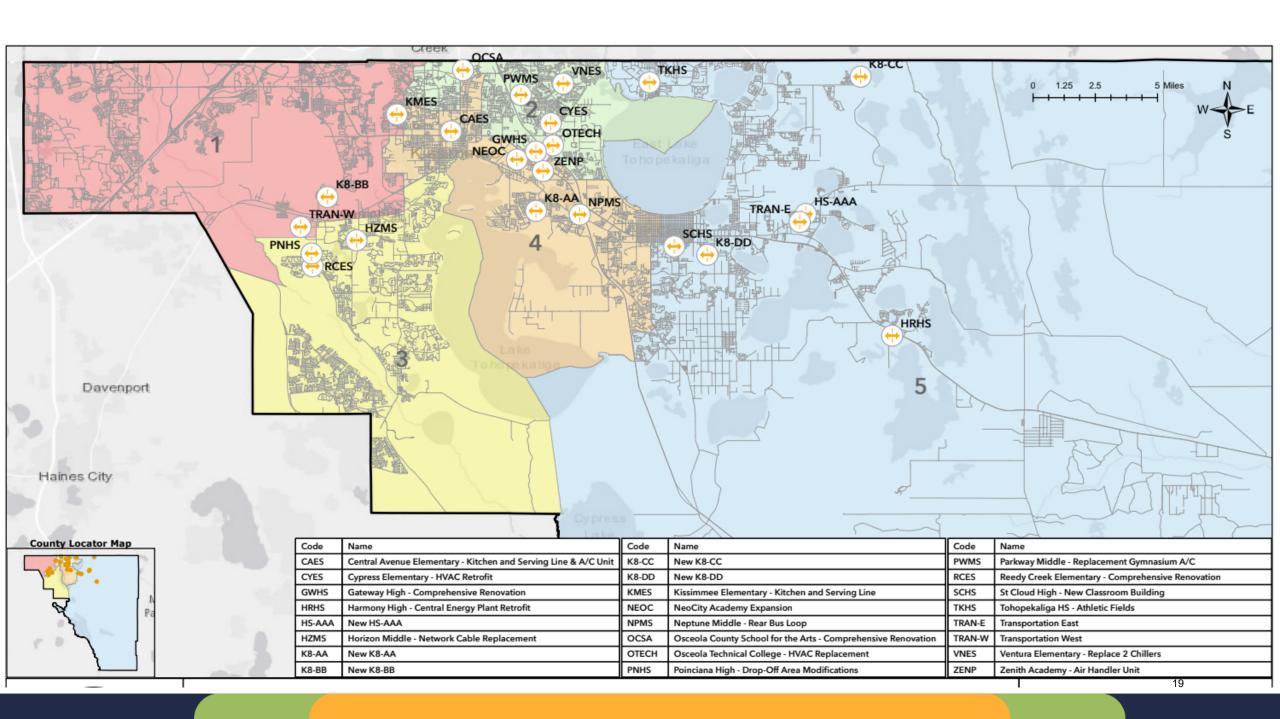
<u>Project</u>	<u>Budget</u>	Proposed Opening
OCSA Healthy Way and OCSA Bus Route	\$4,000,000	26/27
SCES Chiller Replacement	\$1,000,000	TBD
LBHS Bus Loop Renovations	\$ 859,763	TBD
OTECH Walk in Coolers/Freezer	\$ 517,737	TBD
FACD Video Intercom Install	\$ 7,500	TBD
TOTAL	\$6,385,000	

Projects in Design

<u>Project</u>	<u>Budget</u>	Construction NTP
HS "AAA" New Construction K8 "DD" Roan Bridge RCES Comprehensive Renovation OCSA Comprehensive Renovation PNHS Air Handler Units CK8S Replace Air Handler School Lobby – 14 Schools OTECH HVAC Replacement ZENP Air Handling Units (Outside Units)	\$218,516,024 \$ 73,495,989 \$ 59,927,402 \$ 57,424,640 \$ 10,000,000 \$ 5,000,000 \$ 2,877,658 \$ 2,500,000 \$ 2,500,000	06/26/2024 01/06/2025 02/21/2025 10/11/2024 TBD TBD 05/30/2024 TBD TBD
*Misc. Projects TOTAL	\$ 3,576,256 \$ 435,817,969	

Projects in Construction

<u>Project</u>	<u>Budget</u>	Substantial Completion
CMUS Comprehensive Renevation	\$402 AAA EEE	07/04/2024
GWHS Comprehensive Renovation	\$103,444,555	07/01/2024
Knights Point K8 ("BB")	\$ 75,432,006	05/15/2024
K8 School "AA" Kindred	\$ 74,664,024	05/20/2025
Voyager K8 ("CC")	\$ 67,635,354	06/28/2024
Transportation West	\$ 58,697,562	06/18/2025
Transportation East	\$ 44,435,947	10/31/2024
NeoCity Academy Phase 2	\$ 37,348,885	07/05/2024
SCHS Classroom Bldg. Addition	\$ 14,177,924	05/01/2024
CYES HVAC Retrofit	\$ 6,893,373	08/01/2024
HRHS Central Energy Plant Retrofit	\$ 3,214,467	08/01/2024
TKHS Athletic Fields	\$ 3,138,336	08/30/2024
NPMS Rear Bus Loop	\$ 3,104,841	08/09/2024
PNHS Modify Drop-Off Area	\$ 2,924,918	09/27/2023
CAES Kitchen	\$ 2,255,518	08/01/2024
KMES Kitchen	\$ 1,900,000	08/02/2024
PWMS Replace Gym A/C Unit	\$ 1,300,130	07/26/2024
CAES Replace A/C Unit	\$ 1,253,350	08/15/2024
HZMS Network Cabling Replacement	\$ 1,200,000	08/09/2024
VNES Replace 2 Chillers	\$ 1,148,104	07/19/2024
*Misc. Projects	\$ 6,332,080	
TOTAL	\$510,501,374	




Gateway High School Comprehensive Renovation



Gateway High School Comprehensive Renovation



Gateway High School Comprehensive Renovation






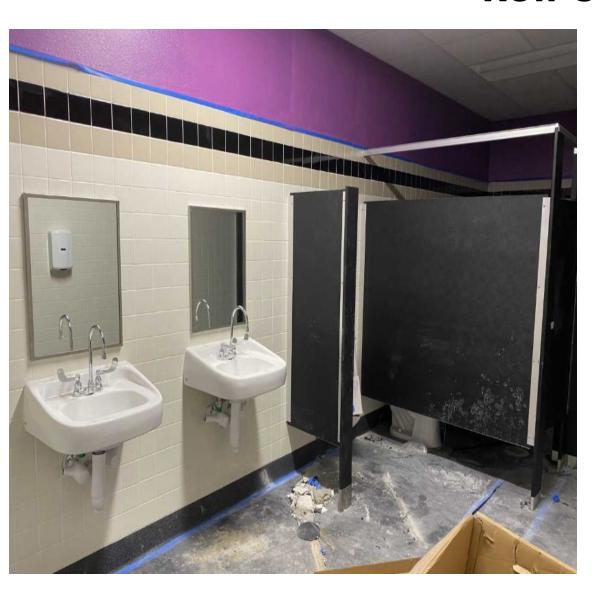


















































K8-AA (Kindred New Construction




K8-AA (Kindred New Construction







































Transportation East New Construction



Transportation East New Construction







Transportation East New Construction







Misc. Construction

Neptune Middle School Rear Bus Loop



Misc. Construction

Tohopekaliga High School Athletic Fields





Misc. Construction

Ventura Elementary School Gutters and Downspouts







BOARD & SUPERINTENDENT'S COMMENTS

